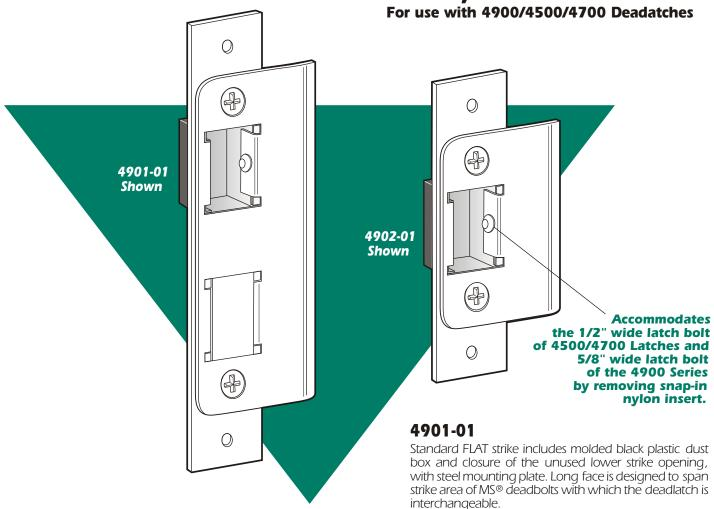
SWINGING DOOR HARDWARE



Deadlatch Strikes

For Aluminum Frame/Doors

4901, 4902



4901-02

Same as 4901-01, except with RADIUSED strike plate, for nose of opposite door when latching pairs.

4902-01

Standard FLAT strike furnished with the 4900 Series deadlatches. Includes molded black plastic dust box and steel mounting plate. Short face design.

4902-02

Same as 4902-01, except with RADIUSED strike plate, for nose of opposite door when latching pairs.

▼ Function

Designed for use in conjunction with 4500, 4700 or 4900 Series deadlatches, these strikes offer a choice of mounting methods: a back-up mounting plate included with the 4901 and 4902 allows installation flush in a hollow section jamb. Use 4506-02 ANSI strike for wood or steel jambs. All strikes are unhanded, suitable for right or left hand doors. Strike plate material is stainless steel.



260 Santa Fe Street Pomona, California 91767 (800) 872-3267 Fax:β 00) 232-7329 www.adamsrite.com

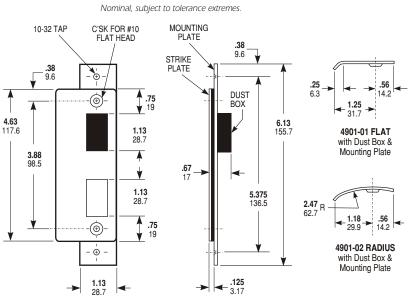


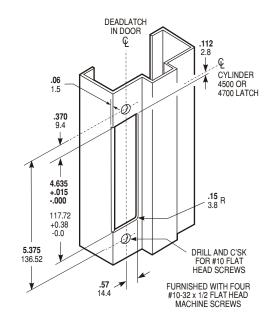
4901/02 Deadlatch Strikes

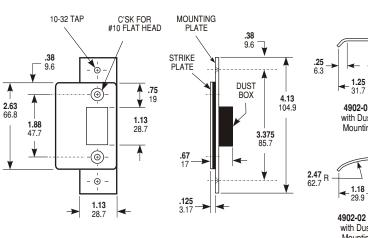
DIMENSIONS

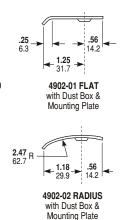
JAMB PREPARATION

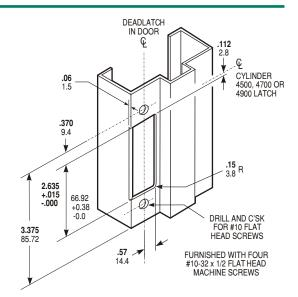
INCHES MILLIMETERS











HOW TO ORDER/OPTIONS

Specify quantity, PART NUMBER and DASH NUMBER. Order wood screws separately.

	Order Wood
Part No.	Long Type Strike
4901-01 4901-02	FLAT, with Dust Box and Mounting Plate RADIUS, with Dust Box and Mounting Plate
Part No.	Short Type Strike
4902-01 4902-02	FLAT, with Dust Box and Mounting Plate RADIUS, with Dust Box and Mounting Plate

Long Lip For Centerhung Door			
Replace -01 with:			
DASH	FOR CENTER OF:	DIM. "A"	
-03	2.25" Wide Jamb	1.125	
-05	2.50" Wide Jamb	1.25	
-07	2.75" Wide Jamb	1.375	
-09	3.00" Wide Jamb	1.50	
-11	3.25" Wide Jamb	1.625	
-13	3.50" Wide Jamb	1.75	
-15	3.75" Wide Jamb	1.875	
-17	4.00" Wide Jamb	2.00	
-19	4.25" Wide Jamb	2.125	
-21	4.50" Wide Jamb	2.25	

